Vol. 20(7), pp. 578-587, July 2024 DOI: 10.5897/AJAR2024.16670 Article Number: 9E96E7872370 ISSN: 1991-637X Copyright ©2024 Author(s) retain the copyright of this article http://www.academicjournals.org/AJAR



African Journal of Agricultural Research

Full Length Research Paper

# Farming nomenclature, distribution and diversity of squash (Cucurbita sp) in Burkina Faso

Soumbougma Benoît<sup>1\*</sup>, Tiama Djakaridja<sup>2</sup>, Ouedraogo Jacques<sup>3</sup> and Bationo-Kando Pauline<sup>1</sup>

<sup>1</sup>Department of Plant Biology and Physiology, Joseph KI-ZERBO University, Ouagadougou, Burkina Faso. <sup>2</sup>National Center for Scientific and Technological Research, Institute of Environment and Agricultural Research, Ouagadougou, Burkina Faso.

<sup>3</sup>Department of plant production, Ziniaré university centre, Joseph KI-ZERBO University, Ouagadougou, Burkina Faso.

#### Received 7 April, 2024; Accepted 5 July, 2024

Agriculture plays a crucial role in managing sustainable food security, necessitating a better understanding and conservation of plant genetic resource diversity. This study aims to establish the nomenclature of squash species (*Cucurbita* species) diversity cultivated by farmers in Burkina Faso. A survey was conducted across 19 provinces, divided into nine regions and two climatic zones. Semi-structured individual interviews were carried out using a random sampling method. The data collected were analyzed descriptively and statistically using EXCEL 2016 and R 4.1.2 software. In total, 16 vernacular names were identified among 14 ethnic groups. The survey also identified three species (*Cucurbita maxima, Cucurbita moschata,* and *Cucurbita argyrosperma*) in the Sudanian zone, and a single species (*Cucurbita maxima*) in the Sudano-Sahelian zone. For the different morphotypes of each species, interviewees primarily used the color of the fruit as a distinguishing factor. Consequently, six, four, and two morphotypes were identified for *C. maxima, C. moschata,* and *C. argyrosperma,* respectively. There is intraspecific variability in all nine regions surveyed. The high value of the equitability index indicates a regular distribution of morphotypes across these regions. Understanding the distribution and genetic variability levels of squash species will facilitate better management of this plant genetic resource.

Key words: Distribution, diversity, squash, Cucurbita species, Burkina Faso.

# INTRODUCTION

According to FAO (2023), nearly 815 million people worldwide are malnourished. By 2050, the world's population could reach 10 billion, which will result in a significant increase in the number of malnourished people. In Africa, particularly in the southern part of the Sahara, annual cereal production remains low. This decline in production is mainly due to the combined effects of deteriorating climatic conditions and ecosystem degradation (Naeem and Defries, 2009). In the coming years, humanity will face issues related to the availability of food resources due to the ever-growing global population. The decreasing availability of arable land and

\*Corresponding E-mail: bsoumbougma@gmail.com.

Author(s) agree that this article remain permanently open access under the terms of the <u>Creative Commons Attribution</u> License 4.0 International License insufficient water resources, along with the decline in agricultural production, make food security a major concern for Sahelian countries in West Africa (FAO, FIDA, OMS, PAM and UNICEF, 2020; De Bruin et al., 2021).

Agriculture plays an important role in managing sustainable food security. Therefore, agricultural improvement plans and the conservation of phylogenetic resources are necessary. Among these plants, those that are neglected or under-used and referred to as minor or orphan plants hold an important place. Squash is one of these plants, valued for its fruit, leaves, and seeds, which are used in cooking. Squash pulp is rich in water, bioactive nutrients (with 80%  $\beta$ -carotenes). polysaccharides, dietary fiber, pectin, proteins, and minerals. It is also a source of vitamins B6, K, E, A, and C (Ponka et al., 2015). The seeds are rich in lipids and proteins (Loukou et al., 2007). Enhancing the value of squash can contribute to improving food quality. Additionally, squash has many agronomic and economic potentialities. It is well adapted to different agroecosystems and cropping systems (Chweya and Evzaguirre, 1999).

Understanding the distribution and extent of the genetic diversity of species is essential for their conservation and effective use. Hence, this study aims to document the farming practices and assess the biological diversity of squash (*Cucurbita* species) grown in Burkina Faso. Specifically, the objectives are to (i) identify the different species grown, (ii) describe intraspecific variability, and (iii) identify the criteria used by farmers to differentiate squash.

### METHODOLOGY

#### Area of study

The surveyed area covers 19 provinces divided into nine administrative regions and two climatic zones of Burkina Faso. These regions are: (i) the provinces of Noumbiel, Poni, Bougouriba, and loba in the South-West region, (ii) the provinces of Kouritenga and Boulgou in the Centre-East region, (iii) the province of Sanguié in the Centre-West region, (iv) the province of Zoundweogo in the Centre-South region, (v) the province of Passoré in the North region, (vi) the provinces of Mouhoun, Kossi, Sourou, Balé, and Solenzo in the Boucle du Mouhoun region, (vii) the province of Kadiogo in the Centre region, (viii) the province of Gourma in the Eastern region, and (ix) the provinces of Houet, Kénédougou, and Tuy in the Hauts-Bassins region. In total, data were collected from 74 villages, of which 48 were in Sudanian climatic zones and 26 in Sudano-Sahelian zones (Figure 1). These villages were identified with the support of the General Directorate for Plant Production of the Ministry of Agriculture.

#### **Ethnobotanical survey**

Data for the ethnobotanical survey were collected from November to December 2020 in the areas identified for this study. Semistructured individual interviews were conducted with 194 squash growers and traders randomly selected.

Each grower was interviewed in his own field to enable him to name and identify the different cultivars. Traders were interviewed directly at their place of business. The questionnaire was administered to the interviewees in their native language. The heads of the technical support zones and village development advisers, who had a good command of local languages and were familiar with the species, provided assistance for data collection in each village.

The questionnaire administered to the interviewees focused on (i) plant characteristics, that is, a description of the organs of the plant, (ii) the differences between cultivars, (iii) the differentiation criteria of the species, and (iv) an attribution of the different cultivars (morphotypes) encountered to their respective species. Direct observations in growers' fields were carried out to describe existing variability and identify grown species using a species identification key established by the flora of Benin.

The equipment used for the field survey consisted mainly of a survey form for collecting data from growers, a GPS device for taking geographical coordinates of the villages, a camera for taking images, and a key for species identification.

#### Data analysis

The data collected were entered and processed (coded) using Excel 2016 software. Descriptive analyses were used to calculate frequencies, with results presented in the form of graphs or tables. Specific and varietal diversity, as well as their abundance, were determined by calculating diversity indices. The Shannon diversity index (H) combines the number and regularity of the species or cultivars considered. Shannon's equitability (E) measures the ratio of observed diversity to maximum diversity, where high regularity indicates high abundance or diversity (Magurran, 1988). Simpson's diversity index (Is) measures the probability that two individuals randomly selected from a sample belong to the same species or cultivar (Simpson, 1949). Sorensen's similarity index expresses the degree of similarity of morphotypes between different areas. Diversity indices were calculated and their significance tested using R 4.3.1 software. QGIS 10.8 software was used to map the survey areas based on the geographical coordinates recorded in the field.

# RESULTS

# Nomenclature of local squash and criteria for species identification

In total, a census of 16 vernacular names was recorded within the 14 ethnic groups found in the 19 provinces surveyed (Table 1). The names varied from one ethnic group to another, but not within the same group, with the exception of the Gourounsi and Lobi ethnic groups. Farmers use the morphological features of the fruit, leaves, seeds, flesh, and stalk to identify them. The majority of growers (94.33%) used the features of the fruit, followed by those of the leaf (69.59%), the flesh (12.89%), and finally the features of the seeds and stalk, with 7.73 and 4.12% of the interviewees respectively.

However, within each species, only the features of the fruit (color and shape) were used to identify morphotypes.

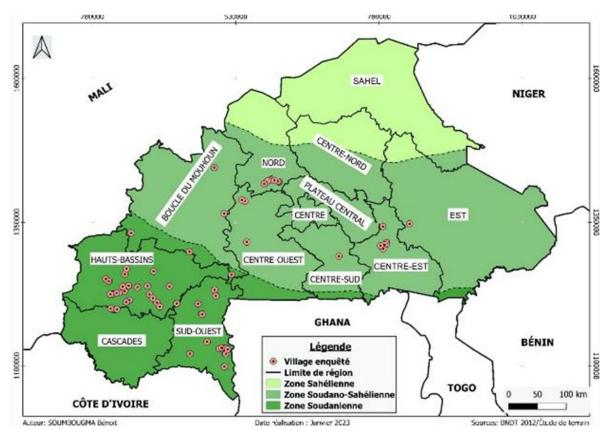


Figure 1. Burkina's climatic areas and location of the surveyed sites.

Ethnie	Name	Specific names	Meaning of specific names		
		yow sala	Squash with dark green fruit		
		yow djion	Squash with red or orange fruit		
Birifor	Yow	yow pla	Squash with white or light-yellow fruit		
		yow fule	Light green-fruited squash		
		yow doré	Yellow-fruited squash		
		Kamani pènè	Squash with red or orange fruit		
Bobo	Kamani	Kamani fouro	Squash with white or light-yellow fruit		
		Kamani binkênèma	Light green-fruited squash		
		Kamani noufoigama	Yellow-fruited squash		
		Bouhoun diabir	Squash with dark green fruit		
Bwamu	Bouhoun	Bouhoun diamii	Squash with red or orange fruit		
Dwarnu	Bounoun	Bouhoun diafouu	Squash with white or light-yellow fruit		
		Bouhoun yisiédia	Light green-fruited squash		
		Guée fiman	Squash with dark green fruit		
Dafi	Guée	Guée wulènma	Squash with red or orange fruit		
Dall	Guee	Guée djêman	Squash with white or light-yellow fruit		
		Guée binkênèma	Light green-fruited squash		

 Table 1. Squash names in the 14 local languages.

Dagara	Yow	Yow saoula ou sonla Yow siiyè Yow pla Yow fule	Squash with dark green fruit Squash with red or orange fruit Squash with white or light-yellow fruit Light green-fruited squash
Dioula	Guée	Guée fiima Guée wulèma Guée guèma	Squash with dark green fruit Squash with red or orange fruit Squash with white or light-yellow fruit
Gourounssi	Goon, Gaam	Goon nabiou Goon nassion Goon napoua	Squash with dark green fruit Squash with red or orange fruit Squash with white or light-yellow fruit
Lobi	Infaar, Djodjoun	Infaar dabri Infaar dablo Infaar datour Infaar dadour	Squash with dark green fruit Squash with white or light-yellow fruit Light green-fruited squash Yellow-fruited squash
Mossi	Yogré	yog sablga yog miougou yog peele yog rondo	Squash with dark green fruit Squash with red or orange fruit Squash with white or light-yellow fruit Yellow-fruited squash
Samo	Dji	Dji tchi Dji tannin Dji fou	Squash with dark green fruit Squash with red or orange fruit Squash with white or light-yellow fruit
Toussian	Borondjegué	Borondjegué schiir Borondjegué shioun Borondjegué prèii	Squash with dark green fruit Squash with red or orange fruit Squash with white or light-yellow fruit
Djan	anfaouw	ambere djodjo	Squash with light or dark green fruit Squash with red, yellow or orange fruit
Gan Sambla	Yéegué Bonguè	-	-

Table 1. Contd.

Depending on the colour of the fruit, four morphotypes have been identified, called "yog miougou" in Mooré and "yow ziè" in Dagara or "Bouhoun diamii" in Bwamu meaning red or orange squash, "yog sablga" in Mooré and "yow saoula" in Dagara or "Goon nabiou" in Gouruonsi meaning dark green squash, "yog peele" in Mooré, or "Kamani fouro" in Bobo and "yow pla" in Dagara meaning white squash and "yog rondo" in Mooré, "Infaar dadour" in Lobi and "yow doré" in Dagara which means yellow-fruited squash. In reference to the shape of the fruit, two morphotypes have been identified, called "yog guilga" in Mooré and "yow gmaan" in Dagara,

meaning squash with round fruit, and "yog soolé" or "yog woglé" in Mooré and "yow woor" in Dagara, meaning squash with cylindrical or allogated fruit.

# Distribution of the species of squash identified in growers' fields

Based on an identification key (flora of Benin, Paris, 2016), three species out of the five grown worldwide were identified in growers' fields. These are *Cucurbita maxima, Cucurbita moschata* and *Cucurbita argyrosperma*.

Region	Province	Number of species	Species found			
	Bougouriba		C. maxima, C. moschata and C. agyrosperma			
Sud-Ouest	loba	3	C. maxima, C. moschata and C. agyrosperma			
Sud-Ouest	Poni		C. maxima, C. moschata and C. agyrosperma			
	Noumbiel		C. maxima, C. moschata and C. agyrosperma			
	Houet		C. maxima, C. moschata and C. agyrosperma			
Haut-Bassins	Kénédougou	3	C. maxima, C. moschata and C. agyrosperma			
	Tuy		C. maxima, C. moschata and C. agyrosperma C. maxima C. moschata and C. agyrosperma C. maxima, C. moschata and C. agyrosperma C. maxima C. maxima C. maxima C. maxima C. maxima C. maxima C. maxima C. maxima C. maxima			
	Solenzo		C. maxima, C. moschata and C. agyrosperma			
	Balé	3				
Boucle du Mouhoun	Kossi		C. maxima			
	Sourou	1	C. maxima			
	Mouhoun		C. maxima			
Centre	Kadiogo	2	C. maxima and C. moschata			
Contro Est	Kouritenga	4	C. maxima			
Centre-Est	Boulgou	1	C. maxima			
Est	Gourma	1	C. maxima			
Nord	Passoré	1	C. maxima			
Centre-Oest	Sanguié	1	C. maxima			
Centre-Sud	Zoundwéogo	1	C. maxima			

 Table 2. Diversity of squash species grown by province.

By province, the species are unevenly distributed, with the number encountered varying from one to three. The frequency of the identified species varied from 54.12 to 100%, with the most common species being *C. maxima* (100%) and *C. moschata* (62.37%). *C. maxima* were found in all the provinces and all the villages covered by the study. *C. moschata* and *C. argyrosperma* were only found in the provinces of the South-West and Haut-Bassins regions. In the Boucle du Mouhoun region, they were only found in the Balé and Solenzo provinces (Table 2).

# Intraspecific variability examined in the fields of the interviewed growers

# Intraspecific variability of C. maxima

This species is composed of morphotypes that are generally differentiated by the shape, size, and color of the fruit at maturity. Six morphotypes were identified based on mature fruit color (Figure 2). These colors are red (57.7%), light green (54.6%), yellow (50%), white (54.6%), dark green (18%), and green with spots (24.7%).


The flesh of these fruits is bright red, and the seeds vary in color from yellow to orange. The leaves of this species are broad and green (Figure 3).

# Intraspecific variability of C. moschata

The fruits are globose to ovoid or cylindrical in shape with small warty protuberances, sometimes covered with spots and streaks. Based on their color, four morphotypes were identified (Figure 4): mottled green fruit morphotypes (49.6%), dark green fruit morphotypes (34.7%), yellow fruit morphotypes (28.1%), and orange fruit morphotypes (25.6%). These fruits have yellow or orange flesh (Figure 5). The stalk is ribbed and widened at the apex. The leaves have broad blades that are sometimes mottled silver and slightly lobed (Figure 5). The seeds are brown and tapered.

### Intraspecific variability of C. argyrosperma

This species is characterized by small, white or green fruits with stripes (Figure 6). At maturity, the exocarp



**Figure 2.** Variation in the colour of *C. maxima* fruit found in the fields of the growers surveyed, a: orange; b: light green; c: yellow; d: white; e: dark green and f: green with spots.

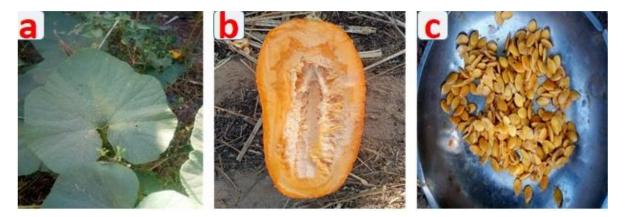


Figure 3. Some organs of *C. maxima*: a: leaf; b: cross-section of the orange-fleshed fruit; c: seeds.

lignifies and becomes dry and very hard. The flesh of this species is fibrous and white or yellow in color (Figure 7). The leaves are slightly smaller than those of the other

two species and are slightly to deeply lobed, often mottled with white (Figure 7). The stalk is ribbed and expands at the point of attachment to the fruit.



Figure 4. Variation in the colour of *C. moschata* fruit found in growers' fields: a: green with spot; b: dark green; c: yellow d: orange.




Figure 5. Organs/identifying parts of C. moschata; a: section of orange-fleshed fruit; b: marbled leaf; c: seeds.



Figure 6. Variation in fruit colour of C. argyrosperma found in farmers' fields, a: white; b: green with stripes.

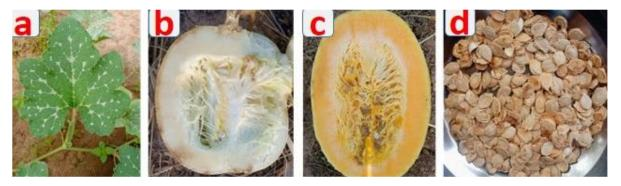


Figure 7. Organs or parts of C. argyrosperma: a: leaf, b, c: different colours of flesh; d: seeds.

Region	Species	Morphotype	1-D	E
B. Mouhoun	3	11	0.6481	0.8395
Centre	2	7	0.7188	0.6311
Centre-Est	1	2	0.5005	0.3560
Centre-Ouest	1	5	0.7533	0.7661
Centre-Sud	1	4	0.7000	0.6577
Est	1	1	0.6889	0.1882
Hauts-Bassins	3	12	0.6274	0.8331
Nord	1	6	0.7012	0.7274
Sud-Ouest	3	13	0.6339	0.8443
P-value	0.26	1	0.004	0.008

Table 3. Cultivar diversity in the study area.

1-D: Indice de Simpson; E: Equitabilité.

# Diversity of morphotypes identified by province and region

The non-parametric Kolmogorov-Smirnov test indicated a highly significant difference in the distribution of morphotypes across regions (Table 3). Generally, all regions showed a high Simpson index, indicating diversity in squash morphotypes. The equitability index showed greater regularity of squash morphotypes in the South-West, Hauts-Bassins, and Boucle du Mouhoun regions, which have the highest number of species and morphotypes. In contrast, the Eastern region, despite having a low number of morphotypes, exhibited the lowest Equitability index, indicating an irregular distribution of morphotypes in this region.

Similarity index (Table 4) calculated between different regions ranged from 14.28 to 86.96%. Accessions from the Boucle du Mouhoun and Hauts-Bassins regions showed the highest similarity (86.96%) followed by accessions from the Boucle du Mouhoun and South-West regions (83.34%). The lowest similarity was observed between the East and South-West regions.

### DISCUSSION

Squash (Cucurbita spp.) are well-known among the general public in the two climatic zones of Burkina Faso where they are cultivated. The diversity of vernacular names within each ethnic group attests to the familiarity of this genetic resource in the surveyed provinces. Similar to other traditional crops, naming criteria are based on the morphological features of the fruit and leaves, which are the organs of interest (Bambara et al., 2011; Jiro et al., 2011; Bationo-Kando et al., 2016; Ouedraogo et al., 2023). The Cucurbita spp. found with farmers (C. maxima, C. moschata, and C. argyrosperma) are commonly grown worldwide. However, they are unevenly distributed across different regions and surveyed provinces. While C. maxima are cultivated in all villages in the study area, C. moschata and C. argyrosperma are found only in the Sudanian zone of the country. This distribution can be attributed to growers' preferences for specific species or cultivars, which has been observed for various vegetable leaves and fruits grown in Burkina Faso (Bationo-Kando et al., 2015;

Biotope	B. Mouhoun	Centre	Centre- Est	Centre- Ouest	Centre- Sud	Est	Hauts- Bassin	Nord	Sud- Ouest
B. Mouhoun	100								
Centre	66.67	100							
Centre-Est	30.77	44.44	100						
Centre-Ouest	50	33.33	85.71	100					
Centre-Sud	53.34	72.73	66.67	66.67	100				
Est	16.67	25	66.67	33.33	40	100			
Hauts-Bassin	86.96	63.16	28.57	35.29	50	15.38	100		
Nord	47.06	61.54	75	72.73	80	28.57	55.56	100	
Sud-Ouest	83.34	70	40	55.56	47.07	14.28	80	63.15	100

 Table 4. Coefficients of similarity (in %) between the different regions.

# Ouedraogo et al., 2023).

Furthermore, the specific growing areas of *C. moschata* and *C. argyrosperma* could be influenced by the dietary habits and cultural practices of the local populations. According to Traoré (2007), populations in western Burkina Faso share similar dietary habits and cultural closeness, which may influence crop preferences. Additionally, differences in adaptability or preferences of these species to soil and climate conditions could also play a role. Within the *Cucurbita* spp., there are overlapping traits and adaptations, making it challenging to distinguish between *C. argyrosperma* and *C. moschata* as distinct species (Pangalo, 1930; Cutler and Whitaker, 1956).

The intraspecific variability, characterized by the existence of several morphotypes per species, can be explained by both farming management practices that promote significant gene flow and an allogamous reproduction method favoring genetic mixing between morphotypes. This variability varies among species, with C. maxima exhibiting the highest, followed by C. moschata and then C. argyrosperma. According to Ferriol and Pico (2008), C. maxima are one of the most diverse species after C. pepo. Research by Ferriol et al. (2004) has highlighted the extensive diversity of C. maxima in terms of morphological and molecular characteristics, with fruits varying significantly in size, shape, color, and flesh. Many cultivars of C. maxima have also been selected in secondary centers of diversity, including those in Europe.

*C. moschata* also displays considerable diversity, with ripe fruits typically varying less in external color (often buff, sometimes yellow or dark green), but consistently exhibiting deep orange flesh, contributing to its distinct aroma (Paris, 2007). Studies indicate that *C. moschata* likely ranks next to *C. maxima* in terms of variability within the genus (Andres, 2004; Ferriol and Pico, 2008; Gong et al., 2013).

On the other hand, *C. argyrosperma* shows less diversity compared to the other two species, as confirmed

by previous research (Lebeda et al., 2007). The predominance of *C. maxima* across several villages in Burkina Faso may reflect its adaptability to diverse soil and climate conditions nationwide. While *C. moschata* and *C. argyrosperma* thrive in hot and humid environments (Whitaker and Davis, 1962), *C. maxima* demonstrate adaptability across a wider ecological range (Haudricourt, 1959; Lira-Saade, 1995).

# Conclusion

This demonstrates distinct species diversity between the Sudanian and northern Sudanian zones. The western regions, benefiting from more favorable climatic conditions, exhibit greater species richness. *C. maxima* emerge as the most diversified species, found across all surveyed provinces. The research successfully established the correspondence between traditional vernacular names and the Latin names of recorded species, facilitating better dissemination of squash species information.

Based on these findings, we recommend exploring the cultivation of *C. moschata* and *C. argyrosperma* in the Sudanian zone to assess their adaptability and promote wider use of squash among local populations. Additionally, our work supports *ex-situ* conservation efforts and lays the groundwork for future studies including agro-morphological, molecular, and biochemical characterization of these species.

# CONFLICT OF INTERESTS

The authors have not declared any conflict of interests.

# REFERENCES

Andres TC (2004). Diversity in tropical pumpkin (Cucurbita moschata): a review of infraspecific classifications. In: Lebeda A, Paris HS, editors.

Progress in cucurbit genetics and breeding research, proceedings of Cucurbitaceae. Olomouc: Palacky University pp. 107-112.

- Bambara D, Bilgo A, Lompo F, Hien V (2011). Influence du changement climatique sur la diversité inter et intra-spécifique des plantes cultivées à Tougou au nord du Burkina Faso. International Journal of Biological and Chemical Sciences 5(6):2415-2433.
- Bationo-Kando P, Sawadogo B, Kiebre Z, Kientega P, Sawadogo N, Nanema KR, Traore ER, Sawadogo M, Zongo JD (2016). Productivity characteristics and development strategies of *sclerocarya birrea* in Burkina Faso. African Crop Science Journal 24(1):35-47.
- Bationo-Kando P, Sawadogo B, Nanéma KR, Kiébré Z, Sawadogo N, Kiébré M, Traoré RE, Sawadogo M, Zongo JD (2015). Characterization of Solanum ethiopicum (Kumba group) in Burkina Faso. International Journal of Sciences and Nature 6(2):169-176.
- Chweya JA, Eyzaguirre PB (1999). The biodiversity of traditional leafy vegetables. Rome (Italia): International Plant Genetie Resources Intitule (IPGRI) 182 p.
- Cutler HC, Whitaker TW (1956). Cucurbita mixta, Pang., its classification and relationships. Bull Torrey Bot Club 83:253-60.
- De Bruin S, Dengerink J, van Vliet J (2021). Urbanisation as driver of food system transformation and opportunities for rural livelihoods. Food Security 13(4):781-798.
- Food and Agriculture Organization (FAO) (2023). The status of women in agrifood systems. Rome.
- FAO, FIDA, OMS, PAM, UNICEF (2020). L'État de la sécurité alimentaire et de la nutrition dans le monde 2020.Transformer les systèmes alimentaires pour une alimentation saine et abordable. Rome, FAO.
- Ferriol M, Pico B (2008). Pumpkin and winter squash. In: Prohens J, Nuez F, editors. Handbook of Plant Breeding, vegetables I. New York: Springer pp. 317-349.
- Ferriol M, Pico B, Fernandez de Cordova P, Nuez F (2004). Molecular diversity of a germplasm collection of squash (Cucurbita moschata) determined by SRAP and AFLP markers. Crop Science 44(2):653-664.
- Gong L, Paris HS, Stift G, Pachner M, Vollmann J, Lelley T (2013). Genetic relationships and evolution in *Cucurbita* as viewed with simple sequence repeat polymorphisms: the centrality of *C. okeechobeensis.* Genetic Resources and Crop Evolution 60:1531-1546.
- Haudricourt AG (1959). Un nouveau volume de la Flore des plantes cultivées de l'U.R.S.S. In: Journal d'agriculture tropicale et de botanique appliquée 6(4):237-237.
- Jiro H, Sawadogo M, Millogo J (2011). Caractérisations agro morphologique et anatomique du gombo du Yatenga et leur lien avec la nomenclature locale des variétés. Sciences and Nature 8(1-2):23-36.
- Lebeda A, Widrlechner M, Widrlechner MP, Staub J, Ezura H, Zalapa J, Kristkova E (2007). Cucurbits (*Cucurbitaceae*; *Cucumis spp.*, *Cucurbita spp.*, *Citrullus spp.*) http://lib.dr.iastate.edu/ncrpis\_pubs/84
- Lira-Saade R (1995). Estudios Taxonómicos y Ecogeográficos de las Cucurbitaceae Latinoamericanas de Importancia Económica, Systematic and Ecogeographic Studies on Crop Genepools 9, Internacional Plant Genetic Resources Institute, Rome P 281.
- Loukou AL, Gnakri D, Djè Y, Kippré AV, Malice MJ, Baudoin JP, Bi IA (2007). Macronutrient composition of three cucurbit species cultivated for seed consumption in Côte d'Ivoire. African Journal of Biotechnology 6(5):529-533
- Magurran A (1988). Ecological diversity and its measurements. Croom Helm, London, UK P 125.
- Naeem S, Defries R (2009). La conservation des espèces, clé d'une adaptation climatique durable. In Adaptation au Changement Climatique, IEPF (ed). Liaison Énergie-Francophonie pp. 117-121.
- Ouedraogo J, Kiébré M, Sawadogo P, Kiébré Z, Bationo-Kando P (2023). Endogenous Knowledges and Diversity of Amaranths (Amaranthus ssp) Grown in Burkina Faso. Journal of Agriculture and Crops 10(1):1-10.

- Pangalo KI (1930). A new species of cultivated pumpkin (Russian, English abstr). Trudy Prikl Bot Genet Selek 23:253-265. Tropicos.org. Jardin botanique du Missouri. 30 mars 2024 <https://tropicos.org/reference/1005894>
- Paris HS (2007). L'Essai sur l'Histoire Naturelle des Courges In: The drawings of Antoine Nicolas Duchesne for his Natural History of the Gourds [en ligne]. Paris : Publications scientifiques du Muséum, 2007 (généré le 26 mars 2024). Disponible sur Internet: <http://books.openedition.org/mnhn/5167>.
- Paris HS (2016). Genetic Resources of Pumpkins and Squash, *Cucurbita* spp, Plant Genetics and Genomics: Crops and Models.
- Ponka R, Bouba AA, Fokou E, Tambe ST, Beaucher E, Piot M, Leonil J, Gaucheron F (2015). Protein, mineral and amino acid content of some Cameroonian traditional dishes prepared from pumpkin (Cucurbita maxima Duch.). Journal of Food Composition and Analysis 43:169-174.
- Simpson EH (1949). Mesure de la diversité. Nature 163:688-688.
- Traoré B (2007). Toponymie et histoire dans l'Ouest du Burkina Faso. Journal des africanistes (77-1):75-111.
- Whitaker TW, Davis GN (1962). Cucurbit, botany, cultivation and utilization. Interscience Publisher, New York (US) 250 p.