# academic Journals

Vol. 12(15), pp. 1332-1340, 13 April, 2017 DOI: 10.5897/AJAR2016.11614 Article Number: AC5050F63705 ISSN 1991-637X Copyright ©2017 Author(s) retain the copyright of this article http://www.academicjournals.org/AJAR

African Journal of Agricultural Research

Full Length Research Paper

# Amelioration of cacao seedlings with bio – degraded coffee husk for enhanced nursery performance

Nduka, B. A.<sup>1</sup> and Adeniyi, D. O.<sup>2\*</sup>

<sup>1</sup>Agronomy Division, Cocoa Research Institute of Nigeria, PMB 5244, Ibadan, Nigeria. <sup>2</sup>Plant Pathology Section, Cocoa Research Institute of Nigeria, PMB 5244, Ibadan, Nigeria.

Received 27 August, 2016; Accepted 9 November, 2016

Cacao is a major economic crop in West Africa and some other parts of the world and is grown through nursery prior to field establishment. The husk of Coffea species forms over 40% of the matured seeds and is regarded as a waste despite its nutrient composition status. Husks of Coffea arabica and Coffea canephora were degraded using Trichoderma harzianum, Streptomyces spp. and the combination of these microbes for 1, 15, and 30 days. Each of bio - degraded C. arabica and C. canephora husks was added to a 2 - week old F<sub>3</sub> amazon cacao variety in a nursery experiment laid out in a completely randomized design (CRD). The effect of ameliorated cacao seedling gave positive enhancement of growth performance of cacao in terms of plant height, number of leaves, stem girth and leaf area. The effect of T. harzianum and Streptomyces degraded C. arabica was more evident on cacao growth at 4 weeks after application but T. harzianum and Streptomyces degraded C. canephora significantly enhanced cacao growth performance at termination of the study. The 30-day T. harzianum combined with Streptomyces degraded C. canephora husk showed the best plant height (37.47 mm), number of leaves (27.33), fresh root weight (10.87g) and root thickness (1.57 µm). The highest fresh shoot weight (18.53 mm) was recorded in 30-day T. harzianum combined with Streptomyces degraded C. arabica husk and a day T. harzianum degraded C. canephora husk was the best in fresh plant weight (20.50 g) at the end of the nursery experiment. There were reduced acidity of the soil and an addition of macro nutrients and organic matter contents by the bio-degraded C. arabica and C. canephora husk in the soil. The cacao seedlings were however free of any disease or insect-pest infestation.

Key words: Cacao, amelioration, nursery, soil fertility, coffee husk, bio-degradation.

# INTRODUCTION

Theobroma cacao L. is one of the important perennial crops worldwide due to its economic relevance for chocolate and cosmetics industries (Almeida and Valle, 2007). However, good nursery establishment determines

growth of cocoa economy and 80% of seedlings are polythene however, bags - grown which have greater chances of establishment and survival after transplanting (Opeke, 2006). Rhodes (1995) opined that hybrid cocoa

\*Corresponding author. E-mail: modeleadeniyi@gmail.com.

Author(s) agree that this article remain permanently open access under the terms of the <u>Creative Commons Attribution</u> <u>License 4.0 International License</u> seedlings raised in nursery are deficient in phosphorous, potassium, calcium, magnesium and effective cation exchange capacity (ECEC) in the soil used for production.

Coffee (*Coffea* species) is another important commodity in Nigeria because of the economic value of its berry, the husk forms over 40% of the matured seeds and it is a major bye-product from the coffee processing industry and regarded as a waste. Coffee husk compost contains plant nutrients of 2.07% N, 0.55%  $P_2O_5$  and 2.87% K<sub>2</sub>O and it influences crop yields (Dzung et al., 2013). The husk is however being utilized as fertilizer in cashew nursery (Nduka et al., 2015); it is also rich in lignocelluloses materials, which make it ideal substrate for microbial processes. Divakaran and Elango (2009) however reported that coffee husk contains appreciable amount of pectin, tannin which favors rapid growth of microorganisms.

*Trichoderma* spp. are bio-control agent (Howell, 2003; Adeniyi et al., 2013), that help plants to withstand abiotic stresses and also improved the water holding capacity of soil (Mastouri et al., 2010), decomposed organic materials, suitable organization of soil fertility (Guimarães et al., 2013), and promoting the growth of plants in greenhouse and field (Kaewchai et al., 2009). These Microbial inoculants improved Nitrogen (N) fixation or indirectly improved the nutrient availability in the soil to facilitate plants growth (Mc Near, 2013). *Trichoderma* spp. have been reported for lots of crops (Hermosa, 2012; Hoyos-Carvajal et al., 2009; Kaewchai et al., 2009). Bae et al. (2009) reported that *T. hamatum* induce tolerance in cocoa against water deficit through increasing root growth.

Bio-fertilizers have been successfully used not only to control plant diseases but also to promote the growth and development of plants in nursery greenhouse and field production. This study thus evaluates *T. harzianum* and *Streptomyces* spp - degraded coffee husk to enhance nursery performance of cacao seedling.

#### MATERIALS AND METHODS

#### Sources of materials

Coffee husk samples of *C. arabica* and *C. canephora* were collected from Crop Processing Unit and pure cultures of *Trichoderma harzianum* and *Streptomyces* spp. were sourced from Plant Pathology laboratory both of Cocoa Research Institute of Nigeria, Ibadan, Nigeria.

#### Preparation and bio - degradation of coffee husk

Fifty grams (50 g) of dried coffee husk samples were weighed separately into 100 ml of sterile distilled water in 500 ml beakers, agitated vigorously and stirred continuously for 10 to 15 minutes. Each beaker was covered with aluminium foil, autoclaved at 121°C for 15 min and allowed to cool on a laboratory bench. A 10 mm inoculum disc pure culture of *T. harzianum* and *Streptomyces* spp. was inoculated first separately and combined into different sterilized

weighed coffee husks in 500 ml beakers. The degradation of the husks was allowed over 1, 15 and 30 days and sterilized coffee husk without either *T. harzianum* or *Streptomyces* spp. served as control. The husks with the inocula were incubated at ambient temperature  $(28^{\circ} \pm 2^{\circ}C)$  on a shaker to allow homogenized degradation for the specified periods. The mixtures in beakers were maintained under sterile conditions and covered with sterile foil. At specified period of degradation, each coffee husk mixture was oven dried and maintained for further studies.

#### Assay of degraded coffee husk in nursery

The 2 - week old  $F_3$  amazon cocoa were raised in polythene bags containing 5kg of soil, incorporated with 6.25 g of 1, 15 and 30-day each of bio-degraded coffee husk arranged in a completely randomized design (CRD) for each of *C. arabica* and *C. canephora*. The applications and control were replicated in triplicates and data on vegetative growth parameters such as plant height, stem girth, leaf area, and number of leaves, started 4 weeks after application and subsequently recorded 12 and 24 weeks after application. The nursery experiment was terminated at 26 weeks after planting. The cocoa seedlings were harvested, sub-divided into parts: roots, stems and leaves and fresh weight recorded and plant parts were separately oven-dried and weighed. The plant samples were analyzed according to the standard methods of Association of Official Analytical Chemists (AOAC) (1990).

#### Data analysis

All data obtained were subjected to statistical analysis using the analysis of variance and differences between treatments means were separated by Duncan Multiple Range Test (DMRT) at 5% probability level.

## **RESULTS AND DISCUSSION**

The performance of cacao seedlings ameliorated with coffee husk degraded at varying periods using T. harzianum showed significant variations in growth parameters. At 4 weeks after applications, cacao seedlings treated with a day Streptomyces degraded C. arabica husk gave the best plant height (2.40 mm) and was not significantly different from seedlings ameliorated with 1 day and 15 days Streptomyces degraded C. canephora. The other treatments were not significantly different from the control except the 30 days T. harzianum degraded C. arabica husk. The highest number of leaves was recorded in varied periods of degradations of C. arabica husk with T. harzianum, Streptomyces or both and C. canephora degraded with T. harzianum or Streptomyces were not significantly different (Table 1). The essence of biological degradation of the coffee husk was to increase the fertility of the soil and make available the nutrients from the added sources to the cocoa seedling and the solubility action of organic acids produced during the decomposition of organic matter (coffee husk) applied resulting in more release of native and as well applied nutrients which corroborate the findings of Bellakki et al. (1998).

Treatments	Day of degradation	Plant Height (cm)	Number of leaves	Stem Girth (cm <sup>2</sup> )	Leaf area (cm <sup>2</sup> )
	30	12.20 <sup>c</sup>	3.67 <sup>b</sup>	0.19 <sup>abcd</sup>	0.37 <sup>c</sup>
C. arabica + Trichoderma	15	15,13 <sup>abc</sup>	5.33 <sup>ab</sup>	0.28 <sup>abc</sup>	0.87 <sup>bc</sup>
	1	17.77 <sup>abc</sup>	7.33 <sup>a</sup>	0.20 <sup>abcd</sup>	0.9 <sup>bc</sup>
C. arabica + Streptomyces	30	18.67 <sup>abc</sup>	7.00 <sup>a</sup>	0.30 <sup>ab</sup>	0.72 <sup>bc</sup>
	15	17.13 <sup>abc</sup>	5.33 <sup>ab</sup>	0.21 <sup>abcd</sup>	0.79 <sup>bc</sup>
	1	20.40 <sup>a</sup>	7.67 <sup>a</sup>	0.29 <sup>ab</sup>	0.70 <sup>bc</sup>
C. arabica + Trichoderma + Streptomyces	30	16.70 <sup>abc</sup>	6.00 <sup>ab</sup>	0.34 <sup>a</sup>	1.23 <sup>b</sup>
	15	15.30 <sup>abc</sup>	6.00 <sup>ab</sup>	0.19 <sup>abcd</sup>	0.19 <sup>b</sup>
	1	18.30 <sup>abc</sup>	7.67 <sup>a</sup>	0.24 <sup>abcd</sup>	1.19 <sup>b</sup>
C. canephora + Trichoderma	30	18.17 <sup>abc</sup>	6.67 <sup>ab</sup>	0.20 <sup>abcd</sup>	0.79 <sup>bc</sup>
	15	15.63 <sup>abc</sup>	5.67 <sup>ab</sup>	0.22 <sup>abcd</sup>	0.72 <sup>bc</sup>
	1	17.80 <sup>abc</sup>	7.07 <sup>a</sup>	0.21 <sup>abcd</sup>	2.0 <sup>a</sup>
C. canephora + Streptomyces	30	18.83 <sup>ab</sup>	6.67 <sup>ab</sup>	0.24 <sup>abcd</sup>	0.99 <sup>bc</sup>
	15	19.70 <sup>a</sup>	6.33 <sup>ab</sup>	0.23 <sup>abcd</sup>	0.75 <sup>bc</sup>
	1	20.40 <sup>a</sup>	7.00 <sup>a</sup>	0.21 <sup>abcd</sup>	1.12 <sup>bc</sup>
C. canephora + Trichoderma + Streptomyces	30	16.77 <sup>abc</sup>	6.67 <sup>ab</sup>	0.20 <sup>abcd</sup>	1.30 <sup>b</sup>
	15	15.60 <sup>abc</sup>	5.33 <sup>ab</sup>	0.12 <sup>cd</sup>	0.74 <sup>bc</sup>
	1	17.10 <sup>abc</sup>	5.00 <sup>ab</sup>	0.19 <sup>abcd</sup>	0.97 <sup>bc</sup>
	Control	15.40 <sup>abc</sup>	6.00 <sup>ab</sup>	0.09 <sup>d</sup>	0.58 <sup>bc</sup>

Table 1. Effect of treatment types on growth of cacao seedling (4 weeks after application).

\*Means followed by the same letter in each column are not statistically different according to DMRT (P = 0.05)

The result obtained also showed that 30-day T. harzianum combined with Streptomyces degraded C. arabica husk gave the thickest (0.34 cm<sup>2</sup>) stem in term of girth and the highest leaf area recorded in cacao seedlings ameliorated with a day T. harzianum degraded C. canephora and was significantly higher than other applications and the control (Table 1). Table 2 shows the growth pattern of cacao seedlings at 12 weeks after application, which followed a similar trend of performance as plant height was the least (14.83 cm) in 30-day T. harzianum degraded C. arabica husk and highest recorded in 30-day Streptomyces degraded C. canephora husk and some other applications were significantly comparable. The 30-day T. harzianum combined with Streptomyces degraded C. canephora husk recorded the highest number of leaves in cacao. One day Streptomyces degraded C. arabica husk and a day T. harzianum degraded C. canephora husk recorded 0.63 and 12.99  $\text{cm}^2$  as the best stem girth value and leaf area, respectively (Table 2).

According to Mora et al. (1999) coffee husk is a material that has low moisture holding capacity with a very short lifespan, as its decays in a short time and its environmentally alternative material in agriculture (Leifa et al., 2001). Cocoa being a perennial plant, the

effectiveness of its growth rate ability can be monitored in the seedling period and as a result when transferred to the field, its performance and yield will be better. Earlier workers have reported the advantage of using high quality organic manure for better crop growth and biomass accumulation (Preetu, 2004 and Vijaya, 2007). It was reported that chemical fertilizer was easy for uptake, but using the compost needed long time to degrade and mineralize and express effectiveness.

The cocoa seedlings plant height and number of leaves at 24 weeks after planting were significantly enhanced when a combination of *T. harzianum* and *Streptomyces* was used to degrade *C. canephora* husk for 30days. But the trend was different with stem girth and leaf area as it significantly improved cocoa seedling performance with a day of degradation of *C. canephora* husk using *T. harzinum* and *Streptomyces* treatments, respectively. However, the control treatment was significantly lower compared to other applications and significant similarities were also recorded in growth parameters ameliorated with different applications (Figure 1a).

The stem girth was significantly higher (1.56 cm<sup>2</sup>) in *C. canephora* degraded for a day by *Streptomyces* and significant similarity were recorded in stem girth treated with C. Arabica degraded with Trichoderma for a day and

Treatments	Day of degradation	Plant Height (cm)	Number of leaves	Stem Girth (cm <sup>2</sup> )	Leaf area (cm <sup>2</sup> )	
	30	14.83 <sup>c</sup>	5.67 <sup>f</sup>	0.37 <sup>ef</sup>	2.33 <sup>c</sup>	
C. arabica + Trichoderma	15	21.73 <sup>abc</sup>	6.67 <sup>ef</sup>	0.52 <sup>abcde</sup>	5.45 <sup>bc</sup>	
	1	19.47 <sup>abc</sup>	10.00 <sup>bcde</sup>	0.38 <sup>ef</sup>	5.64 <sup>bc</sup>	
C. arabica + Streptomyces	30	26.30 <sup>ab</sup>	9.33 <sup>bcde</sup>	0.58 <sup>ab</sup>	4.53 <sup>bc</sup>	
	15	21.23 <sup>abc</sup>	7.67 <sup>def</sup>	0.49 <sup>abcde</sup>	9.33 <sup>ab</sup>	
	1	24.87 <sup>ab</sup>	11.67 <sup>b</sup>	0.63 <sup>a</sup>	4.40 <sup>bc</sup>	
C. Arabica + Trichoderma + Streptomyces	30	22.63 <sup>abc</sup>	10.67 <sup>bcd</sup>	0.46 <sup>bcde</sup>	5.63 <sup>bc</sup>	
	15	20.63 <sup>abc</sup>	8.00 <sup>cdef</sup>	0.36 <sup>ef</sup>	5.29 <sup>bc</sup>	
	1	22.4 <sup>abc</sup>	11.33 <sup>bc</sup>	0.49 <sup>abcde</sup>	7.45 <sup>bc</sup>	
C. canephora + Trichoderma	30	24.63 <sup>ab</sup>	10.33 <sup>bcd</sup>	0.45 <sup>bcde</sup>	4.96 <sup>bc</sup>	
	15	19.20 <sup>bc</sup>	9.33 <sup>bcd</sup>	0.39 <sup>def</sup>	4.54 <sup>bc</sup>	
	1	24.17 <sup>abc</sup>	11.33 <sup>bc</sup>	0.45 <sup>bcde</sup>	12.99 <sup>a</sup>	
	30	29.03 <sup>a</sup>	10.33 <sup>bcd</sup>	0.48 <sup>abcde</sup>	6.24 <sup>bc</sup>	
C. canephora + Streptomyces	15	27.33 <sup>ab</sup>	8.33 <sup>bcdef</sup>	0.55 <sup>abc</sup>	4.66 <sup>bc</sup>	
	1	25.90 <sup>ab</sup>	10.33 <sup>bcd</sup>	0.49 <sup>abcde</sup>	7.00 <sup>bc</sup>	
	30	22.77 <sup>abc</sup>	16.00 <sup>a</sup>	0.49 <sup>abcde</sup>	8.11 <sup>ab</sup>	
C. canephora + Trichoderma + Streptomyces	15	22.77 <sup>abc</sup>	10.33 <sup>bcd</sup>	0.47 <sup>abcde</sup>	4.61 <sup>bc</sup>	
	1	21.67 <sup>abc</sup>	9.00 <sup>bcde</sup>	0.55 <sup>abcd</sup>	6.09 <sup>bc</sup>	
	Control	20.43 <sup>abc</sup>	9.33 <sup>bcde</sup>	0.39 <sup>cdef</sup>	3.66 <sup>bc</sup>	

Table 2. Effect of treatment types on growth of cacao seedling (12 weeks after application).

\*Means followed by the same letter in each column are not statistically different according to DMRT (P = 0.05)

15 days, *Streptomyces* degraded *C. arabica* for 15 days, *C. canephora* degraded with *Trichoderma* for 30 days and combinations of a day degraded *C. canephora*, *Trichoderma* and *Streptomyces*. The stem girth of untreated control was significantly thinner than all treatment (Figure 1b).

The *T. harzianum* and *Streptomyces* degraded coffee husk showed significant variations in fresh and dry plant weights. The dry weight was significantly high in *C. arabica* and *C. canephora* husks at 1 day degradation and differed significantly from control either *T. harzianum* or *Streptomyces* was used to degrade the coffee husk (Figure 2). The shoot fresh weight was similarly comparable in all treatments whereas the dry weight shows significant difference only when the husk was degraded for 1 day using *Streptomyces*. In the root, a 30day *T. harzianum* and *Streptomyces* degraded *C. canephora* husk increased the root thickness by 1.57 mm when compare to other applications (Figure 2).

Figure 3 showed the effect of treatment types on the fresh and dry root weight and its thickness. The fresh root weight of a 30-day *T. harzianum* degraded *C. canephora* treated cacao seedling was significantly higher than other

treatments; it was also the same for the fresh root of cacao treated with 15-day *Streptomyces* degraded *C. arabica* husk while other applications had significant similarities in their fresh root weight.

However, a day T. harzianum degraded C. arabica husk had the highest dry root weight but not significantly different from 1 and 15-day combined T. harzianum and Streptomyces degraded C. canephora husk; but the control gave the least dry root weight. Distinct cacao root thickness enhancement was recorded in 30-day T. harzianum degraded C. canephora husk which was significantly different from other applications and control while other treatment were similar. A combination of T. harzianum and Streptomyces degraded C. canephora husk will enhance good vigour of cacao seedling. There was no significant variation in fresh root weight of biodegraded C. arabica but C. canephora degraded coffee husk showed variations in fresh root weight. The reverse is however the case for dry root weight between biodegraded C. Arabica and C. canephora.

Table 3 showed *C. arabica* decomposed with Trichoderma spp was significantly higher in soil pH, other treatments also reduced acidity of the soil and both

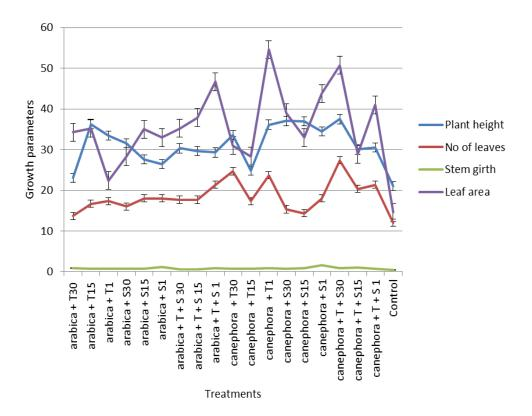


Figure 1a. Influence of treatment types on growth of cacao after 26 weeks in nursery.

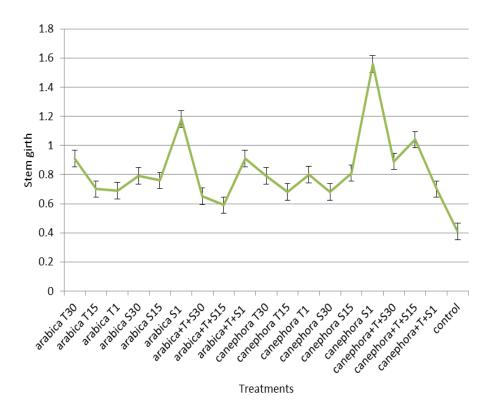


Figure 1b. Influence of treatment types on stem girth of cacao after 26 weeks in nursery

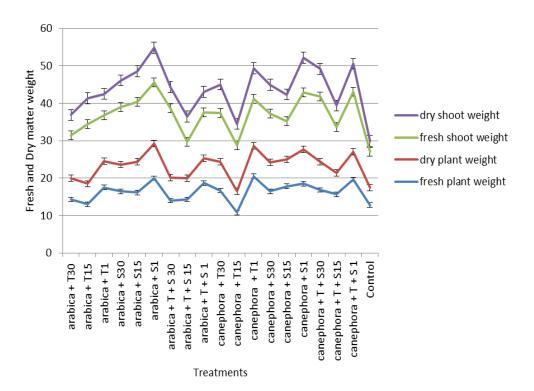


Figure 2. Effect of applications on plant and shoot weight of cacao after nursery.

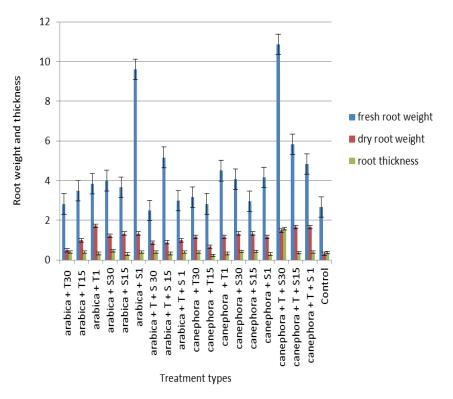


Figure 3. Effect of applications on root weight and thickness of cacao stem after nursery.

Soil treatment	рН	OC (%)	OM (%)	N (%)	P (%)	K (%)	Na (Cmol/kg)	Ca (Cmol/kg)	Mg (Cmol/kg)
C. arabica + Trichoderma	7.13 <sup>a</sup>	1.32 <sup>c</sup>	3.09 <sup>c</sup>	0.38 <sup>a</sup>	4.96 <sup>b</sup>	0.45 <sup>a</sup>	0.44 <sup>c</sup>	2.23 <sup>ab</sup>	0.83 <sup>a</sup>
C. arabica + Streptomyces	6.77 <sup>b</sup>	2.09 <sup>ab</sup>	3.23 <sup>b</sup>	0.43 <sup>a</sup>	4.45 <sup>b</sup>	0.48 <sup>a</sup>	0.42 <sup>c</sup>	2.30 <sup>ab</sup>	1.03 <sup>a</sup>
C. Arabica + Trichoderma + Streptomyces	6.58 <sup>bc</sup>	2.48 <sup>a</sup>	4.07 <sup>a</sup>	0.46 <sup>a</sup>	7.34 <sup>b</sup>	0.46 <sup>a</sup>	0.47 <sup>b</sup>	2.80 <sup>a</sup>	1.03 <sup>a</sup>
C. canephora+ Trichoderma	6.75 <sup>b</sup>	2.01 <sup>ab</sup>	3.35 <sup>b</sup>	0.44 <sup>a</sup>	3.72 <sup>b</sup>	0.57 <sup>a</sup>	0.47 <sup>b</sup>	1.80 <sup>b</sup>	1.10 <sup>a</sup>
C.canephora+ Streptomyces	6.37 <sup>c</sup>	1.84 <sup>bc</sup>	3.40 <sup>c</sup>	0.42 <sup>a</sup>	4.46 <sup>b</sup>	0.56 <sup>a</sup>	0.40 <sup>d</sup>	1.93 <sup>b</sup>	0.93 <sup>a</sup>
C. canephora+ Trichoderma+Streptomyces	6.99 <sup>d</sup>	1.55 <sup>bc</sup>	2.63 <sup>d</sup>	0.46 <sup>a</sup>	11.84 <sup>a</sup>	0.48 <sup>a</sup>	0.52 <sup>a</sup>	1.47 <sup>b</sup>	1.10 <sup>a</sup>
Initial soil sample	5.70	1.51	2.77	0.12	3.80	0.32	0.10	1.30	0.60

Table 3. Post treatment analysis of cacao soil ameliorated with degraded coffee husk.

Trichoderma and Streptomyces decomposed C. arabica enhances the organic carbon content in combined soil. The Trichoderma and Streptomyces decomposed C. canephora used as soil amendment increases the macro nutrients and organic matters of the soil. The content of mineral nutrients and organic matters was increased in the soil in this study and was translated to uptake of such by cacao seedlings. Westerman and Bicudo (2005) reported that increase in using organic fertilizer contributed to improve the physical, chemical and biological characteristics of soil and sustainable agricultural cultivation. The high level of phosphorus both in the soil residue and leaf was reported by Young (1994); he also reported that the level of phosphorus is important in determining the quality of the compost as phosphorus is an essential nutrient in plant growth. In addition, the activity of effective microorganisms in the compost such as Trichoderma, and Streptomyces also plays important roles in increasing the uptake of mineral nutrients and fertility of soil for cacao.

However, no significant difference was recorded in the nitrogen (N), Magnesium (Mg) and

Potassium (P) contents of bio-degraded C. arabica and C. canephora soil except in Trichoderma and Streptomyces degraded C. canephora husk but the N, P, K were higher than in the initial soil. This implies addition of the macro elements and organic matter contents by the biodegraded C. arabica and C. canephora husk to the soil. However significant differences were recorded in the quantity of the macro elements and organic matter content of the soil among the treatments. The only variation was recorded in Trichoderma degraded C. arabica husk which reduced the organic content of the soil. The post treatment evaluation of the cacao seedlings for disease and insect-pest status showed they are healthy and free of infestation.

The high organic carbon reported in this study is also similar to the earlier work of Young (1994) which implies that high organic carbon provides preliminary energy source to provide good quality compost. The reduce pH recorded in soil samples after treatment application was similar to the finding of Jahromi et al., (2011) which reported that biological treatment reduces the pH. The change in pH value may be associated with the increase in amino nitrogen content and the presence of metabolic waste products within the substrates. The increase in soil pH in this study also corroborate the earlier findings of Izolda, (2001) which reported pH < 4 was potentially toxic organic acid and if increased in soil solution above 5.5, nitrogen (in the form of nitrate) is made available to plants. Phosphorus made available to plants when soil with pH 6.0 to 7.0 and pH of 6.99 in this study had 11.84% available phosphorus for cocoa plant development when the *C. canephora* husk was decomposed with a combination of *Trichoderma* and *Streptomyces spp* for a period of 30 days.

The findings in this study are also comparable to the work of Rudresh et al. (2005) and Shaban and El-Bramawy (2011) that described the improvement in growth parameters under glasshouse and field experiments due to the combined inoculation of *Trichoderma spp*. with other fungus. Therefore, *Trichoderma* with *Streptomyces spp* can be used for biodecomposition of coffee husk and added as a good substitute for producing positive growth of cocoa seedlings by improving the soil fertility. This also corroborate the findings of Harman (2006) which reported that *Trichoderma* - plant association, instead of producing deleterious effect, are of benefits to the host plant in health, growth, and productivity. It was reported that *Streptomyces* spp. enhanced growth and performance of the crop plants Brown (1974), while *Trichoderma sp* are also reported as growth promoting fungi by enhancing the availability of nutrients and minerals (N and P) for plants, producing plant growth hormones and decomposing organic material (Kaewchai et al., 2009), and inducing tolerance in cocoa plants against water deficit through increasing root growth (Bae et al., 2009).

#### Conclusion

The amelioration of cacao seedling using T. harzianum and Streptomyces degraded coffee husks positively enhanced nursery performance of cacao. The effect of T. harzianum and Streptomyces degraded C. arabica was more evident on growth during initial stages, however T. harzianum and Streptomyces degraded C. canephora gave a lasting effect on cacao growth by end of nursery experiment. A combination of 30-day T. harzianum and Streptomyces degraded C. canephora husk gave the best plant height, number of leaves, fresh root weight and best vigour of root thickness, but 30-day T. harzianum combined with Streptomyces degraded C. arabica husk gave best fresh shoot weight and a day T. harzianum degraded C. canephora was best in fresh plant weight by the end of nursery experiment. There was increase in the macro elements and organic matter contents by the biodegraded C. arabica and C. canephora husk in the soil. These treatments could be further tried on field establishment to determine their effect on field performance and yield of cacao.

### **CONFLICT OF INTEREST**

The authors have not declared any conflict of interest

#### REFERENCES

- Adeniyi DO, Adedeji AR, Oduwaye OF, Kolawole OO (2013). Evaluation of Biocontrolagents against *Lasiodiplodia theobromae* causing Inflorescence blight of Cashew in Nigeria. IOSR J. Agric. Vet. Sci. 5(3):46-48.
- Almeida AAF, Valle RR (2007). Ecophysiology of the cacao tree. Braz. J. Plant Physiol. 19:425-448.
- AOAC (1990). Official Methods for Analysis of the Association of Official Analytical Chemists 15th Edition. Helrich K (ed), Arlington Virginia. Washington D.C.
- Bae H, Sicher RC, Kim MS, Kim SH, Strem MD (2009). The beneficial endophyte *Trichoderma hamatum* isolate DIS 219b promotes growth and delays the onset of the drought response in *Theobroma cacao*. J.

Expt. Bot. 60(11):3279- 3295.

- Bellakki MA, Badnur VP, Shetty RA(1998). Effect of long term integrated nutrient management on some important properties of vertisols. J. Ind. Soc. Soil Sci. 46:176-180.
- Brown ME (1974). Seed and root bacterization. Ann.Rev. Phytopathol. 12:181-197.
- Divakaran J, Elango R (2009). Microbial consortium for effective composting of coffee pulpwaste by enzymatic activities. Global J. Environ. Res. (3):92-95.
- Dzung T, Dzung T,Khanh VTP (2013). Evaluation of coffee husk compost for improving soil fertility and sustainable coffee production in rural central highland of Vietnam. Res. Environ. 3(4):77-82.
- Guimarães DV, Silva-Gonzaga MI, Silva TO, Silva TL, Silva DN, Silva-Matias MI (2013).Soil organic matter pools and carbon fractions in soil under different land uses. Soil and Tillage Res. 126:177-182.
- Harman G (2006). Overview of mechanisms and uses of *Trichoderma spp.* Phytopathology 96:190-194.
- Hermosa R, Viterbo A, Chet I, Monte E (2012). Plant beneficial effects of *Trichoderma* and of its genes 158(P61):17-25.
- Howell CR (2003). Mechanisms employed by *Trichoderma* species in the biological control of plant disease; the history and evolution of current concepts. Plant Dis. 87:4-10.
- Hoyos-Carvajal L, Orduz S, Bissett J (2009). Growth stimulation in bean (*Phaseolus vulgaris* L.) by *Trichoderma*. Biol. Control 51(3):409-416.
- Izolda T (2001). Image of pH scale, information derived from: "Nutrient Manager: Focus on pH and Lime", published by the University of Maryland's Cooperative Extension Service and Department of Agronomy; The Handbook of Soils and Climate in Agriculture; theTop soil on Tour Mini Curriculum and Hands on Test Kit by the LaMotte Company, and the Miami Museum of Science web site. http://soil.gsfc.nasa.gov/soil\_pH/plant\_pH.htm
- Jahromi MF, Liang JB, Rosfarizan M, Goh YM, Shokryazdan P, Ho YW (2011). In: Efficiency of rice straw lignocelluloses degradability by *Aspergillus terreus* ATCC 74135in solid state fermentation. Afr. J. Biotechnol. 10(21):4428-4435.
- Kaewchai S, Soytong K, Hyde KD (2009). Mycofungicides and fungal biofertilizers. Fungal diversity. 38:25-50.
- Leifa F, Pandey Å, Soccol CR (2001). Production of flammulina velutipes on coffee husk and coffee spent-ground, "Braz. Arch. Biol. Technol. 44(2):205-212.
- Mastouri F, Bjorkman T, Harman GE (2010). Seed treatment with *Trichoderma harzianum* alleviates biotic, abiotic and physiological stresses in germinating seeds and seedlings. Phytopathology 100:1213-1221.
- Mc Near Jr DH (2013). The Rhizosphere Roots, Soil and Everything In Between. Nat. Educ. Knowl. 4(3):1.
- Mora A, Russell DW, Dungy CI, Losch M, Dusdieker L (1999). The Iowa Infant Feeding Attitude Scale: Analysis of Reliability and Validity. J. Appl. Social Psychol. 29(11):2362-2380.
- Nduka BA, Adewale DB, Akanbi OSO, Adejobi KB (2015). Nursery Soil Amendments for Cashew Seedling Production: A Comparative Analysis of Coffee Husk and NPK. J. Agric. Sci. 7(3):111.
- Opeke LK (2006). Tropical Tree Crops. Spectrum Books Ltd. Pub. Ilorin: Woye and SonsNigeria Ltd.
- Preetu (2004). Evaluation of quality, maturity indices and agronomic efficiency of compost prepared using coffee husk and pulp. M.Sc. (Agri.) Thesis, Univ. Agric. Sci. Bangalore (India).
- Rhodes ER (1995). Nutrient depletion by food crops in Ghana and soil organic nitrogen management. Agric. Syst. 48(1):101-118.
- Rudresh DL, Shivaprakash MK, Prasad RD (2005). Effect of combined application of Rhizobium, phosphate solubilizing bacterium and *Trichoderma* spp. on growth, nutrient uptake and yield of chickpea (*Cicer aritenium* L.). Appl. Soil Ecol.28:139-146.
- Shaban WI, EI-Bramawy MA (2011). Impact of dual inoculation with *Rhizobium* and *Trichoderma* on damping off, root rot diseases and plant growth parameters of some legumes field crop under greenhouse conditions. Int. Res. J. Agric. Sci. Soil Sci. 1(3):098-108. Vijaya KN (2007). Effect of coffee pulp effluent on growth and yield of

SRI paddy. M. Sc.(Agri.) Thesis, Univ. Agric. Sci., Bangalore (India). Westerman PW, Bicudo JR (2005). Management considerations for organic wastes use in agriculture. Bioresour. Technol. 96:215-221.

Young CC (1994). Selection and application of biofertilizers in Taiwan Agriculture. In: International Seminar on the Use of Micro Organic Fertilizers for Agricultural Production. Rural Development Administration of Korea and Food and Fertilizer Technology Center, Suwon pp. 147-165.