Vol. 15(2), pp. 22-27, July-September 2021 DOI: 10.5897/AJBR2021.1120 Article Number: EE37A1167498 ISSN 1996-0778 Copyright © 2021 Author(s) retain the copyright of this article http://www.academicjournals.org/AJBR



African Journal of Biochemistry Research

Full Length Research Paper

Evaluation of phytochemical constituents, proximate contents and glycemic index of bambara groundnut (Vigna subterranea L. Verdc) varieties grown in Northeastern Nigeria

Abdulrashid Mohammed^{*} and Hassan Daniel Mhya

Department of Biochemistry, Faculty of Basic Medical Sciences, College of Medical Sciences, Abubakar Tafawa Balewa University (ATBU), Bauchi, Nigeria.

Received 24 February, 2021; Accepted 6 August, 2021

Bambara groundnut (*Vigna subterranea* L. Verdc) is widely used as a source of food and also has rich fibre and nutritional values. Hence, this research aimed at determining the phytochemical, proximate content as well as glycemic index and glycemic load of four varieties of Bambara groundnut found in Alkalere area of Bauchi State northeastern Nigeria for possible nutritional and medicinal utilization. Seeds of Bambara groundnut varieties were processed by heating at 60°C and cooled then grinded into powder using a mechanical grinder. The flour was used for phytochemical and proximate analysis as well as glycemic index (GI) and glycemic load (GL) determinations. The results revealed the presence of saponins, tannins, steroids, cardiac glycosides, alkaloids and flavonoids in all the varieties while anthraquinones was not detected in all the four varieties. Proximate analysis showed high contents of carbohydrates and protein with low ash content in all the four varieties. The study also found that black seeds of Bambara groundnut had the lowest GI of 66.1 and GL at 1.33 while Brown-black seeds Bambara groundnut was the highest values in GI 75.6 and GL 1.51, respectively. The study for the first time reported the GI and GL differed among varieties with different seed color of different varieties of Bambara groundnut where a black seed variety of Bambara groundnuts possessed some good qualities for use in the nutritional management of blood glucose likely for diabetic patients.

Key words: Bambara groundnut, phytochemical properties, proximate, glycemic index, glycemic load.

INTRODUCTION

Bambara nut (*Vigna subterranea* L. Verdc or *Voandzeia subterranea*) is one of the food legumes. It is an indigenous leguminous African crop that is grown across the continent (Olanipekun et al., 2012). It is commonly found in Nigeria and known locally as; "*Okpa*" (Igbo),

"Epa-roro" (Yoruba) and *"Kwaruru"* or *"Gurjiya"* (Hausa). There are seven varieties of Bambara groundnut which is mainly recognized by their seed-colour or design, including black, red, cream/black eye, cream/brown eye, cream/no eye, speckled/flecked/spotted purple and

*Corresponding author. E-mail: abdulrash2010@yahoo.com.

Author(s) agree that this article remain permanently open access under the terms of the <u>Creative Commons Attribution</u> <u>License 4.0 International License</u> brown (light or dark) (PGBG, 2011). The traditional use of Bambara groundnut seeds in treatment/management of several ailments is remarkable and presents a gap for detailed study on the therapeutic and pharmaceutical value of the crop (Harris et al., 2018). Jideani and Diederick (2014) reported that the medicinal role of Bambara groundnut is mainly based on information obtained from communities in several parts of Africa and the world where this crop is reportedly responsible and useful for treatment of various ailments. For example as a treatment/management for diarrhea, a mixture of Bambara groundnut seeds and water from boiled maize are consumed. To alleviate the nausea associated with pregnancy, pregnant women chew and swallow Bambara groundnut seeds (Olanipekun et al., 2019). Other prophylactic and therapeutic use of Bambara groundnut seeds includes protein deficiency kwashiorkor, veneral diseases, polymenorrhea (roasted BGN seeds are used), internal bruising, and cataracts (mixture of water and crushed BGN seeds are used (Olanipekun et al., 2019).

Glycemic index (GI) is referring to a measure of the glycemic effect of carbohydrate in a particular food, which is compared to an equivalent amount of carbohydrate in a standard amount of glucose (Jenkins et al., 1981). Studies showed that dietary GI, or GL plays a significant role in glycemic control of an individual (Thomas and Elliott, 2009). Carbohydrate foods with low GI has been considered to be advantageous for its sustained blood glucose levels and metabolic control as reported by Eleazu (2016) where glycemic index of less than 55 is 56-69 is considered medium and considered low. greater than 70 is high. According to Russell et al. (2016), the understanding of the effect of food on glycemic regulation and on the underlying metabolic derangements plays a vital role in the nutritional management of blood glucose levels for the prevention and management of diseases like diabetes mellitus. One of the objective of this study was to ascertain the GI of seed of Bambara groundnut varieties on healthy rats for possible utilization in management of diabetes.

MATERIALS AND METHODS

Plant sample

The four varieties of Bambara groundnut (*Vigna subterranea* L Verdc.) seeds were purchased directly from farmers in Alkaleri LGA of Bauchi State, North-East Nigeria. They were identified by a taxonomist at the Department of Biological Sciences, Abubakar Tafawa Balewa University, Bauchi, Nigeria. They were given a voucher number (Brown-black/ALK/01, Red/ALK/02, Brown/ALK/03, and Black/ALK04).

Feed formulations

The formulated feed containing seed flour of Bambara groundnut varieties composed seed flour (56%), cray-fish (20%), vegetable oil (5%), rice bran (4%), sucrose (10%), and vitamin/mineral mixture (5%), respectively while the basal feed composed of the same

ingredients as the experimental feeds except for Bambara groundnut seed flour was replaced with corn-flour (56%) as described by Olubunmi et al. (2017). The Bambara groundnut seed varieties formulated feeds containing seed flour of Bambara groundnut were tagged as, ALK/01, ALK/02, ALK/03 and ALK/04 feed.

Phytochemical screening

Phytochemical tests were carried out by using the standard methods of Harborne (1999), Sofowora (1993), Trease and Evans (1978) and Savithramma et al. (2011).

Analysis of proximate contents of Balanites aegyptiaca kernels

Ten grams of the flour were soaked in 100 ml of pre-boiled distilled water. The solution was shaken vigorously and allowed to stand for 24 h. It was then filtered using Whatman's No. 1 filter paper and concentrated by freeze-drying to solvent free extract. The moisture, ash, fibre carbohydrate, crude protein and fat contents in the seed extract were determined as described by AOAC standard assay method (AOAC, 1997).

Determination of GI and GL

Glycemic index in seeds of four Bambara groundnut varieties was determined in rats as done by Eggum et al. (1982). Briefly, rats were fasted overnight for 12 h and their fasting blood glucose were measured from their tail vein using On Call-Plus Glucometer. Different rats consumed the test diets (Bambara groundnut seed formulated feeds) containing 2 g of carbohydrate for 15 min, while control rats received glucose (2 g/2 ml) solution. Blood glucose levels were again checked at 30, 60, 90 and 120 min. GI was determined by calculating incremental area under 2 h of blood glucose response or curve (IAUC) for each diet and divided with the IAUC for glucose solution (standard) times 100 as reported by Jenkins et al. (1981). GL was calculated from GI value time's for available carbohydrate in diet divided by 100 (Wolever et al., 2003).

RESULTS

The phytochemical contents of 4 varieties of Bambara groundnut (Brown-black, Red, Brown and black) are shown in Table 1, saponins, tannins, steroids, cardiac glycosides, alkaloids and flavonoids were detected in all the varieties while anthraquinones were not detected in all the 4 varieties.

Proximate composition of different varieties of Bambara groundnut is shown in Figure 1. The results showed all the seed varieties are rich in carbohydrate and protein contents but low in crude fat, moisture and ash. The red and black seeds are highest in carbohydrate content whereas, brown-black and brown seeds are highest in protein content. All the seeds varieties showed to contain low crude fat, moisture and ash where red and brown seeds contained the lowest crude fat, brown-black and brown seeds are lowest in moisture and, red and black seeds lowest in ash content. The low ash content indicates their low mineral contents, while low moisture content shows their ability to be stored for a long period

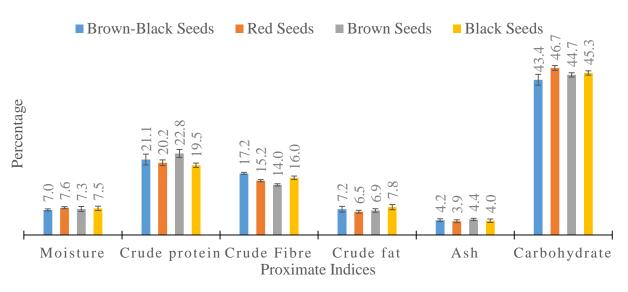


Figure 1. Proximate composition of different varieties of Bambara groundnut as mg/100 g of dry sample.

Table 1. Phy	vtochemical com	position in seeds	s of 4 Bambara	a groundnut varieties.
	y coononnour oonn		b of a Dumburg	giounanal vanotico.

Phytochemicals	Brown-black seeds	Red seeds	Brown seeds	Black seeds
Saponins	+	+	+	+
Tannins	+	+	+	+
Steroids	+	+	+	+
Cardiac glycosides	+	+	+	+
Alkaloids	+	+	+	+
Flavonoids	+	+	+	+
Anthraquione	-	-	-	-

+ Detected, - Not Detected

of time under ambient conditions.

The results of blood glucose response of rats fed using different varieties of Bambara groundnut formulated feeds is presented in Figure 2. The results showed a difference in the increase in blood glucose responses of the tested rats while rat received glucose as standard had blood glucose response raised to 8.6 mmol/L. In the other hand, when rats were fed formulated feed using different seeds of Bambara groundnut varieties, their blood glucose response varied in the range of 4.8-6.7 mmol/L after feeding for 30 min. Sixty min later, the blood glucose responses begun to fall which continued throughout the 90 min duration where rat received glucose had 5.5 mmol/L and those that fed formulated feed using different seeds of Bambara groundnut varieties recorded a 3.5-5.5mmol/L reduction respectively.

The glucose incremental area under the curve (iAUC) values after consumption of the different seed diets of Bambara groundnut varieties varied in a range of 133.5-152.05 mmol/L*120 min as against 201.15 mmol/L*120 min of the standard (glucose) as presented in Figure 3.

The study found that black seeds the Bambara groundnut variety had the lowest iAUC value (133.5) as well as low GI (66.1) and GL (1.33) while brown-black seeds of Bambara groundnut variety is the highest in iAUC, GI (75.6), and GL (1.51) respectively as can be seen in Table 2.

DISCUSSION

Plant parts produce different chemical compounds or phytochemicals which have been used in a wide range of commercial, medicinal and industrial applications. The obtained results obtained from the preliminary qualitative phytochemical screening of different Bambara groundnut varieties showed that the seeds of all varieties had almost all the phytochemicals screened. The findings are similar to research of Alhassan et al. (2018) which showed most of phytochemicals existing in *Balanites aegyptiaca* kernels screened. Secondary plant metabolites in plants known as phytochemicals are

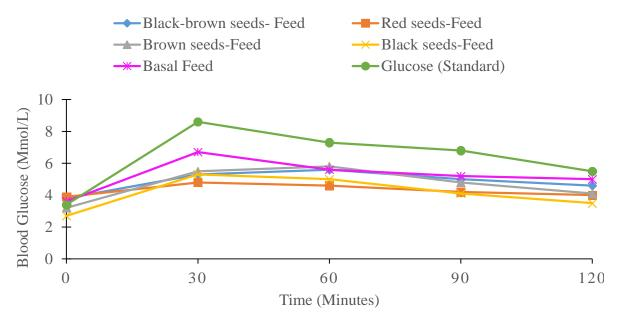


Figure 2. Change in Blood glucose of normoglycemic rats after feeding with different varieties of Bambara groundnut.

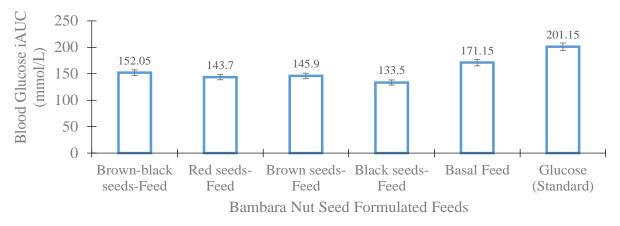


Figure 3. Differences in glucose incremental area under the curve following blood glucose response of rats fed with seed formulated feeds of different Bambara groundnut.

Table 2. GI and GL of different varieties of Bambara groundnut formulated feed following feeding of healthy rats.

Variable	Available carbohydrate (g)	Serving size (g)	Glycemic index	Glycemic load
Brown-black-seeds Feed	2	20	75.6	1.51
Red seeds-Feed	2	20	71.4	1.43
Brown seeds-Feed	2	20	72.5	1.45
Black seed-Feed	2	20	66.4	1.33
Basal-Feed	2	3.5	85.1	1.70
Glucose (Standard)	2	2	100	2.00

known to be important for both plants and animals but could also be harmful or show some adverse effects on animals especially when consumed in large quantities hence called anti-nutrients. Antinutritional factors are known to affect the availability of nutrients required by the body and interfere with metabolic process so that growth and development of the body is negatively influenced. These anti-nutritional factors can be reduced easily to tolerable limits by proper processing techniques such as soaking, cooking and frying (Mohammed et al., 2019).

Proximate composition of different varieties of Bambara groundnut showed high percent of carbohydrates in all the varieties with red seeds Bambara groundnuts having the highest percent in carbohydrates (46.65%), but low percent of ash (3.85%). The proximate composition of the different varieties of Bambara groundnuts recorded in this study are in-line with the findings of Abdulrahaman et al. (2012) and also similar to what was obtain by Alhassan et al. (2015) on Bambara groundnut grown in Madobi LGA of Kano State-Nigeria, which showed high percent of carbohydrate and low percent of ash.

Furthermore, in this study, it is firstly reported that the GI values differed among Bambara groundnut varieties. The study showed that dietary GI, or GL played a significant role in glycemic control of an individual (Thomas and Elliott, 2009). Where carbohydrate foods with low GI are considered to be advantageous to sustained blood glucose levels and metabolic control. In the present study, GI of different varieties of Bambara groundnut was investigated on healthy rats where different GI values were recorded. Previous research showed that GI of food was influenced by the type and amount of dietary fiber content (Russell et al., 2016). Different GI of the Bambara groundnut varieties recorded in this study could be as a result of their different fiber content as reported by Russell et al. (2016) as well as differences in their physical and chemical characteristic as observed by Foster-Powell et al. (2002).

Literature survey reveals that GI of less than 55 is considered low, 56-69 is considered medium and greater than 70 is high as reported by Kaviani et al. (2020). According to the category the GI of most of the Bambara groundnut varieties falls within the category considered as high with values between 71.4 and 75.6 where only one which is identified as black seed variety of Bambara groundnut has value (66.4) that is considered as medium. The GL of Bambara groundnut varieties determined in the present study provided us with clear picture of how they affect the blood glucose. It was reported that, GL between 1 and 10 is considered low, 11-19 is moderate and 20 or higher is considered as high. Based on this, the GL of all the Bambara groundnut varieties studied are within the criteria considered low hence, the lesser they elevate blood glucose and insulin responses. It was reported that consumption of a diet with high GL is associated with an increased risk of type 2 diabetes and other related diseases (Liu et al., 2000).

Conclusion

The study for the first time reported the GI and GL of different varieties of Bambara groundnut where black seed variety of Bambara groundnut possessed some

good qualities that could be consider for use in the nutritional management of blood glucose likely for diabetic patients.

CONFLICT OF INTERESTS

The authors have not declared any conflict of interests.

ACKNOWLEDGMENTS

The authors appreciate the Tertiary Education Trust Fund (TETFUND) from Nigeria for the funding support. The authors are grateful to the Vice-Chancellor and Management Staff of Abubakar Tafawa Balewa University Bauchi, Nigeria.

REFERENCES

- Abdulrahaman AYM, Ali OA, Elhkalifa EA, Suleiman AE (2012). Effect of Bambara groundnut flour supplementation on chemical, physical, nutritional and sensory evaluation of wheat bread. Pakistan Journal of Biological Science 15(17):845-849.
- Alhassan AJ, Dangambo MA, Abdulmumin TM (2015). Evaluation of the Proximate Contents of Bambara Groundnut Vigna subterranean (L.) Verdc Grown in Madobi LGA, Kano State, Nigeria. British Journal of Applied Science and Technology 8(4):361-365.
- Alhassan AJ, Muhammad IU, Idi A, Danagmbo MA, Ramatu R, Mohammad A, Nasir A, Yaradua AI, Adamu SM, Alexander I (2018). Phytochemical Screening and Proximate Analysis of *Balanites* aegyptiaca Kernel. Food Science and Quality Management 74:37-41.
- AOAC (1997). Official methods of analysis, Association of Official Analytical Chemists, Washington, D.C., USA. 17th Ed., 807-928.
- Eggum BO, Juliano BO, Maningat OC (1982). The protein amd energy utilization of rice milling fraction by rats. Plant Food Human Nutrition 31(4):371.
- Eleazu CO (2016). The concept of low glycemic index and glycemic load foods as panacea for type 2 diabetes mellitus; prospects, challenges and solutions. African health sciences 16(2):468-479.
- Foster-Powell K, Holt SHA, Brand-Miller JC (2002). International table of glycemic index and glycemic load values. American Journal Clinical Nutrition 76(1):5-56.
- Harborne JB (1999). Phytochemical methods. A guide to modern technique of plant Analysis. Chapman and Hall, pp. 40-278.
- Harris T, Jideani V, Le Roes-Hill M (2018). Flavonoids and Tannins composition of Bambara groundnut (*Vigna subterenea*) of Mpumalanga, South Africa. Heliyon 4(9):e00833.
- Jenkins DJA, Wolever TMS, Taylor RH (1981). Glycemic index of foods: A physiological basis for carbohydrate exchange. The American Journal Clinical Nutrition 34(3):362-366.
- Jideani VA, Diedericks CF (2014). Nutritional, therapeutic and prophylactic properties of *Vigna subterranean*. In: Antioxidant-antidiabetic agents and Human health. IntechOpen, pp. 187-207.
- Kaviani M, Chilibeck PD, Gall S, Jochim J, Zello GA (2020). The Effects of Low- and High-Glycemic Index Sport Nutrition Bars on Metabolism and Performance in Recreational Soccer Players. Nutrients 12(4):982.
- Liu S, Willett WC, Stampfer MJ, Hu FB, Franz M, Sampson L, Hennekens CH, Manson JE (2000). A prospective study of dietary glycemic load, carbohydrate intake, and risk of coronary heart disease in US women. The American Journal Clinical Nutrition 71(6):1455-1461.
- Mohammed A, Muhammad IU, Wudil AM, Alhassan AJ, Abubakar SM, Ngwen, A.L (2019). Phytochemical Screening and Proximate Analysis of Root of *Curcuma longa* Linn. European Journal of

Pharmaceutical and Medical Research 6(9):138-141.

- Olanipekun BF, Otunola ET, Adejuyitan JA, Adeyanju JA (2012). Proximate and Fatty Composition of Bambara Groundnut (*Voandzeia subterranea*) as Influenced by Fermentation with a Combination of *Rhizopus oligosporous* and *R. Nigricans*. Transnational Journal of Science and Technology 2(9):107-110.
- Olanipekun OT, Omenna EC, Adeniyi GA, Adedeji FT (2019). Effect of Bambara groundnut (*Vigna subterranea*) consumption on biomarkers of oxidative stress in alloxan-induced diabetic Wistar rats. Research Journal of Food Science Nutrition 4(3):65-72.
- Olubunmi A, Oluwatosin A, Dare A (2017). Antioxidative Potentials of Cooked Bambara Groundnut Based Diet (*Vigna Subterranean*) On Lipid Peroxidation Status in Pretreated Alloxan Induced Diabetic Rats. World Journal of Pharmacy and Pharmaceutical Sciences 6(4):62-76.
- PGBG (2011). Production Guideline for Bambara Groundnuts. A Publication of Directorate of Agricultural Information, Pretoria, South Africa pp. 1-10.
- Russell WR, Baka A, Björck I, Delzenne N, Gao D, Griffiths HR (2016). Impact of Diet Composition on Blood Glucose Regulation. Critical Reviews in Food Science and Nutrition 56(4):541-590.

- Savithramma N, Rao ML, Suhrulatha D (2011). Screening of medicinal plants for secondary metabolites. Midlle-East Journal of Scientific Research 8(3):579-584.
- Sofowora EA (1993). Medicinal plants and traditional medicine in Africa. 2nd Ed., spectrum books, Ibadan, Nigeria, pp. 26-100.
- Thomas D, Elliott EJ (2009). Low glycaemic index, or low glycaemic load, diets for diabetes mellitus. Cochrane Database System Review (1):CD006296.
- Trease GE, Evans WC (1978). *Pharmacognosy* 15th Ed. Harcourt Publishers Ltd, London, pp. 125-488.
- Wolever TMS, Vorster HH, Bjock I, Brand-Miller J (2003). Determination of the glycemic index of foods: interlaboratory study. European Journal Clinical Nutrition 57(3):475-482.